

Graduate Employment 2010 – 2011



Overview

292 of the 413, 2010-2011 graduates' completed the Graduate Information survey at graduation and 3,6 and 11 months after graduation; a response rate of 71%. The Graduation Information Sheet consists of a survey in order to gather information regarding employment and post-graduation plans for students. Below is information on respondents' employment status, job sector, and salary.

Of the 292 graduate who responded, 253 (87%) were employed, 6 (2%) seeking work, 33 (11%) pursued further education.

Placement Statistics for 2010-2011 Graduates by Department

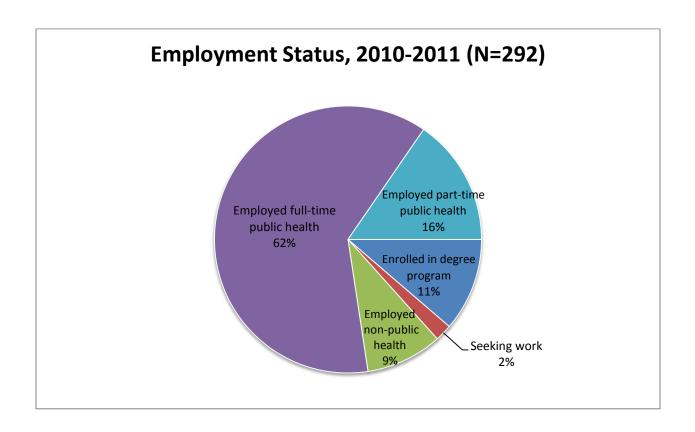
Major	Total number of Graduates	Grad Info Survey Respondents	Response Rate	Number Employed	Employment Rate
BIOS	10	9	90%	7	78%
BSHE	85	68	80%	56	82%
СМРН	25	19	76%	18	95%
EOH	33	25	76%	22	88%
EPI	92	66	72%	60	91%
GH	85	56	66%	49	88%
НРМ	75	49	65%	41	84%

Post-Graduation Employment Status

Of the 413 2010-2011 graduates, 292 indicated their post-graduation employment status through the completion of the Graduate Info Sheet. This information has been analyzed on a department basis for comparison purposes.

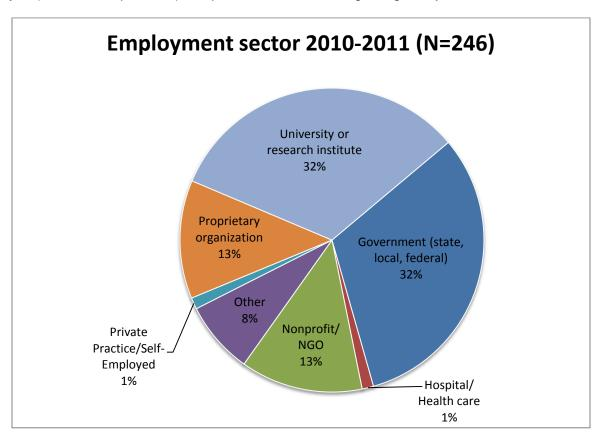
Employment Status by Department, 2010-2011

Department	Employed		Seeking work		Continuing education		Total
BIOS	7	78%	0	0%	2	22%	9
BSHE	56	82%	1	1%	11	16%	68
СМРН	18	95%	1	5%	0	0%	19
EOH	22	88%	1	4%	2	8%	25
EPI	60	91%	1	2%	5	8%	66
GH	49	88%	1	2%	6	11%	56
HPM	41	84%	1	2%	7	14%	49
Total	253	87%	6	2%	33	11%	292



Post-Graduation Employment Sector

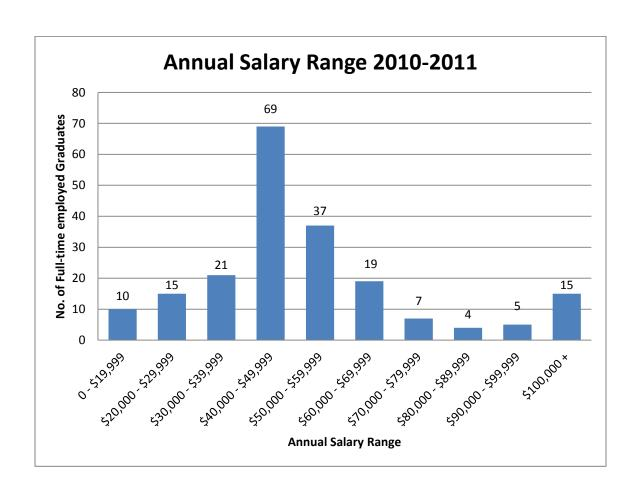
Of the 292 graduates who completed the graduate info sheet 246 graduates indicated that they were employed (full-time and part-time) and provided information regarding their job sector.



Median Salary of Full-time Employed Graduates

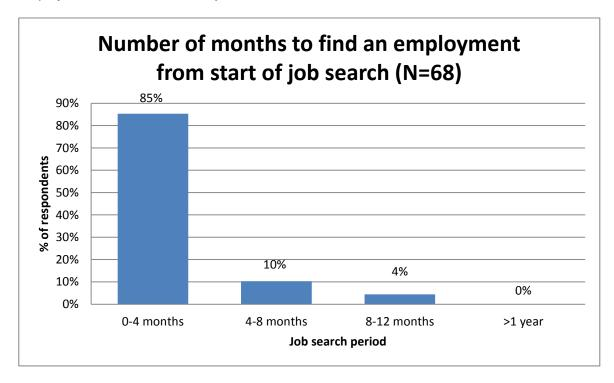
Of the employed MPH or MSPH graduates, 246 provided information regarding their expected annual salary. The figure below represents the average starting annual salary range for full time positions only.

Department	Graduates	Number of Fulltime Employed Graduates	Median Salary
BIOS	10	6	\$40,000 - \$49,999
BSHE	79	37	\$40,000 - \$49,999
СМРН	21	18	\$80,000 - \$89,999
ЕОН	31	19	\$40,000 - \$49,999
EPI	89	50	\$40,000 - \$49,999
GH	75	37	\$40,000 - \$49,999
НРМ	60	35	\$50,000 - \$59,999
Total	365	202	\$40,000 - \$49,999



Job Search Period

Of the 292 MPH or MSPH graduates who completed the survey, 68 employed, provided information regarding the time taken to find employment from start of job search. Of those, 85% graduates found employment within 4 months of job search.



Average number of resumes sent during Job search

90% of employed graduates sent around 50 resumes during job search period

